TTGOR6 FREE-STANDING MULTIDECK OPEN FRONT REFRIGERATED

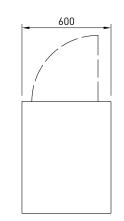
TTGOR6

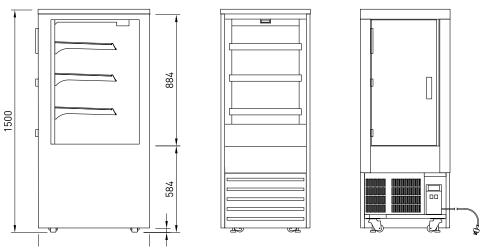


PRODUCT FEATURES

- Open front
- Stainless steel hinged rear door
- Deck forced refrigeration
- Double glazed glass ends
- Two adjustable glass shelves
- Flat or angled shelves
- Ticket strips on shelves and base
- Under shelf and canopy LED lights
- Integral condenser
- Pull down night blind
- Perspex riser

Maximum shelf load weight 15kg spread evenly Adjustable rear or front venting





Prior to installation see, installation guidelines and ventilation requirements document

Download or contact us on COSSIGA.COM

AutoCAD Revit

PACKED FOR SHIPPING SHELVING OPERATING DISPLAY VOLUME M³ 220-3 PIN 3 PIN 600 750 192 23+ BASE 3-5 490 X 440 545 x 515 75 0.78 0.34 50 Hz R290 700 830 1670 223 TTGOR6 1.10 6.0 PLUG PLUG 240V

CABINET DIMENSIONS & SPECIFICATIONS

TTGOR9 FREE-STANDING MULTIDECK OPEN FRONT REFRIGERATED

251

Download or contact us on COSSIGA.COM

TTGOR9

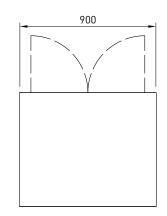
TTGOR9

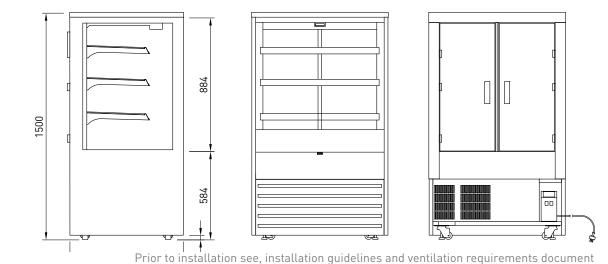


PRODUCT FEATURES

- Open front
- Stainless steel hinged rear doors
- Deck forced refrigeration
- Double glazed glass ends
- Three adjustable glass shelves
- Flat or angled shelves
- Ticket strips on shelves and base
- Under shelf and canopy LED lights
- Integral condenser
- Pull down night blind
- Perspex riser

Maximum shelf load weight 15kg spread evenly Adjustable rear or front venting





CABINET DIMENSIONS & SPECIFICATIONS

																	÷		-				
	CABINET			SHELVING	OPERATING TEMP	SHELF	BASE TRAY	TOTAL FOOD	DISPLAY M ²	INTERNAL VOLUME M ³	FREQUENCY	REFRIGERANT	POWER		CONNECTION ELECTRICAL POWER CORD 2200MM		VOLTAGE	PACKED FOR SHIPPING					
	LENGTH [MM]	DEPTH [MM]	HEIGHT [MM]											KW 230V		NZ/AUS 10 AMP			LENGTH [MM]	DEPTH [MM]	HEIGHT [MM]		
29	900	750	1500	224	3 + BASE	3-5	790 X 440	845 x 515	120	1.25	0.52	50 Hz	R290	1.10	6	3 PIN PLUG	3 PIN PLUG	220- 240V	1000	830	1670		



TTGOR12 FREE-STANDING MULTIDECK OPEN FRONT REFRIGERATED

TTGOR12



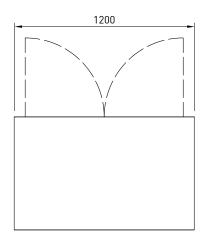
PRODUCT FEATURES

- Open front
- Stainless steel hinged rear doors
- Deck forced refrigeration
- Double glazed glass ends
- Three adjustable glass shelves
- Flat or angled shelves
- Ticket strips on shelves and base
- Under shelf and canopy LED lights
- Integral condenser
- Pull down night blind

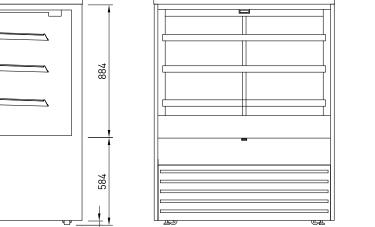
1500

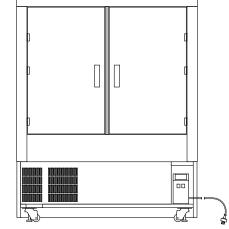
o Perspex riser

Maximum shelf load weight 15kg spread evenly Adjustable rear or front venting



AutoCAD Revit 🕥





Prior to installation see, installation guidelines and ventilation requirements document

CABINET DIMENSIONS & SPECIFICATIONS

																	-					
MODEL	CABINET		Г		SHELVING	OPERATING TEMP	SHELF	BASE TRAY	TOTAL FOOD	DISPLAY M ²	INTERNAL VOLUME M ³	FREQUENCY	Y REFRIGERANT POW		WER	CONNECTION ELECTRICAL POWER CORD 2200MM		VOLTAGE		PACKED FOR SHIPPING		
	LENGTH [MM]	DEPTH [MM]	HEIGHT [MM]											KW 230V		NZ/AUS 10 AMP			LENGTH [MM]	DEPTH [MM]	HEIGHT [MM]	
TTGOR12	1200	750	1500	256	3 + BASE	3-5	1085 X 440	1145 x 515	155	1.71	0.69	50 Hz	R290	1.39	7.6	3 PIN PLUG	3 PIN PLUG	220- 240V	1300	830	1670	284