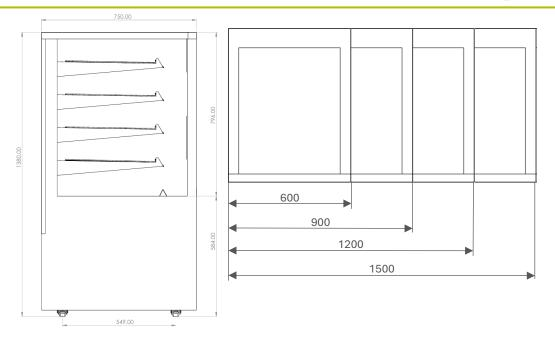
BTG HT

cossiga



BTGHT6 BTGHT9 BTGHT12 BTGHT15

- Deck forced heating
- Single glazed
- Sliding rear doors (HT6 Hinged)
- Solid front or sliding front doors
- Solid front that hinges at base
- Four adjustable shelves flat or angled
- Ticket strips on shelves and base
- Under shelf and canopy LED lights



MODEL	EL CABINET				SHELVING	OPERATING TEMP	SHELF	BASE TRAY	TOTAL FOOD	DISPLAY	FREQUENCY	POWER		CONNECTION POWER CORD 2200MM		VOLTAGE	PACKED FOR SHIPPING			
	LENGTH (MM)	DEPTH (MM)	HEIGHT (MM)	WEIGHT KG		DEG C		WXD	100MM UNITS	M²	Hz	KW 230V	AMP	NZ/AUS	UK 13 AMP	V	LENGTH (MM)	DEPTH (MM)	HEIGHT (MM)	WEIGHT KG
BTGHT6 BTGHT6-SD	600	750	1380	118	4 + BASE	75-85	490 X 445	540 X 510	100	1.14	50	1.24	5.4	3 PIN PLUG 10 AMP	3 PIN PLUG	220-240	700	830	1550	121
BTGHT9 BTGHT9-SD	900	750	1380	150	4 + BASE	75-85	790 X 445	840 X 510	168	1.83	50	1.70	7.4	3 PIN PLUG 10 AMP	3 PIN PLUG	220-240	1000	830	1550	155
BTGHT12 BTGHT12-SD	1200	750	1380	182	4 + BASE	75-85	1090 X 445	1140 X 510	255	2.52	50	2.20	9.6	3 PIN PLUG 15 AMP	3 PIN PLUG	220-240	1300	830	1550	185
BTGHT15 BTGHT15-SD	1500	750	1380	214	4 + BASE	75-85	1390 X 445	1440 X 510	355	3.20	50	2.66	11.6	3 PIN PLUG 15 AMP	3 PIN PLUG	220-240	1600	830	1550	222

ROLLED INTO A BENCH




Cabinets can be rolled into or up against a bench

SIDE BY SIDE



Cabinets can be placed side by side without the need for a gap between

BACK TO BACK

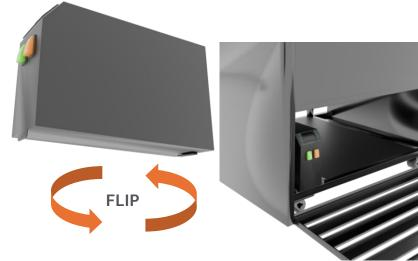


Both controller boxes have been moved to the front

CONTROLLER BOX MOVEMENT

The controller box can be swapped to face the rear or front based on the placement of the cabinet. Standard configuration has the controller box facing the rear. If there is no access to the rear, the controller box can be lifted at an angle off the tray and moved to face the front





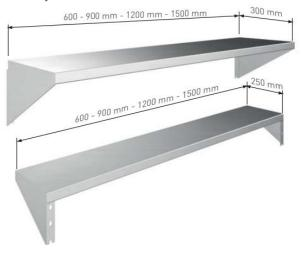
BTG HT ACCESORIES

cossiga



FRONT AND REAR TRAY RACES

Stainless steel Sold individually



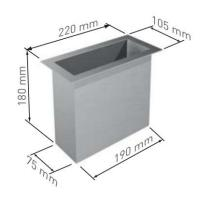
CASTOR EXTENSION KIT

Increases cabinet height to 1660mm

Set of four, uses existing castors, includes fixing bolts and washers and 2x facia mounting plates



BAG HOLDER



TONG HOLDER



GASTRONORM PAN KIT

Allows you to merchandise multiple hot food choices in one cabinet

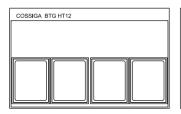
Expand the use of your heated cabinet with this Gastronorm Pan Kit with an angled frame that accepts ½ Gastro pan 65mm deep (supplied)

Holds fried foods and bulky products like chicken, lasagne, toppers, roast potatoes, etc

Remove bottom shelf for optimum viewing












HT15 - 5 Pans

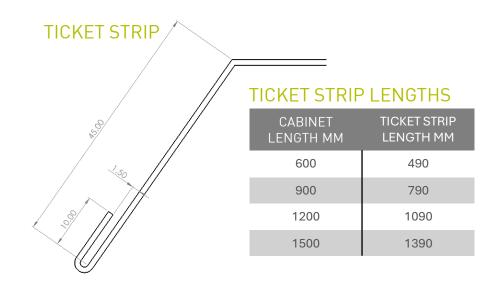
HT6 - 2 Pans

HT9 - 3 Pans

GLASS FLAT OR ANGLED

The shelves can be lifted and pulled out until they lock into their second or third slots, resulting in angled shelves





REAR ACCESS SHELF

Next to the controller box is a shelf which can be used for storing gastronorm pans, food packaging, etc

