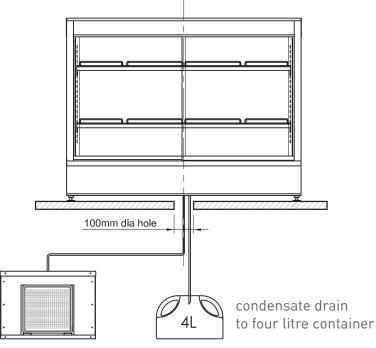
REMOTE INSTALLATION AND SERVICES



3/8" pipe max run 1500 mm

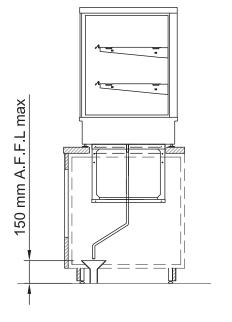
Vertical pipe runs are not recommended

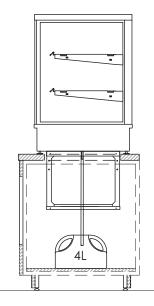
Pipe runs over 150mm :

Expansion valve will need to be fitted

Correctly sized condensing unit fitted

Correct pipe size determined





Plumbed

Receptacle

Units are self evaporating to a receptacle in the condensor unit n areas of high humidity units should be plumbed directly to a waste.

Maximum 150 mm above finished floor level

Receptacle placed under unit

Drainage to building waste

Building waste by client