cossiga

STGRF6-SD



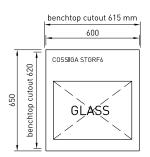
STGRF6

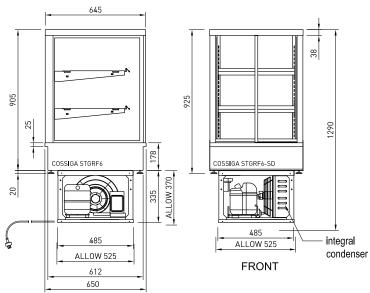


PRODUCT FEATURES

- Heated double glazed glass top, sides and front
- Heated rear sub frame
- Argon filled rear doors
- Hinged rear door
- Solid front or sliding front doors
- Deck forced refrigeration
- Two adjustable shelves flat or angled
- Ticket strips on shelves and base

Maximum shelf load weight 15kg spread evenly





CABINET DIMENSIONS & SPECIFICATIONS

| MODEL | CABINET | | T SHELVING | | SHELVING | OPERATING TEMP | SHELF | | | DISPLAY M ² | INTERNAL VOLUME M ³ | FREQUENCY | REFRIGERANT | POWER | | CONNE ELECTRICA CORD 2 | AL POWER | VOLTAGE | PACKED FOR SHIPPING | | | 3 |
|---------------------|----------------|---------------|----------------|-----|----------|-------------------|-----------|-----------|----|---------------------------|--------------------------------------|-----------|-------------|------------|-----|------------------------------|---------------|--------------|---------------------|---------------|----------------|--------|
| | LENGTH [MM] | DEPTH [MM] | HEIGHT [MM] | | | | | | | | | | | KW 230V | | | | | LENGTH [MM] | DEPTH [MM] | HEIGHT [MM] | WEIGHT |
| STGRF6 STGRF6-SD | 600 | 650 | 925 | 143 | 2 + BASE | 3-5 | 490 X 445 | 540 x 415 | 86 | 0.61 | 0.29 | 50/60 HZ | R290 | 1.01 | 4.3 | 3 PIN PLUG | 3 PIN PLUG | 220- 240V | 700 | 730 | 1450 | 150 |





STGRF9 TOWER COUNTER SERIES CHILLED

cossiga

STGRF9-SD



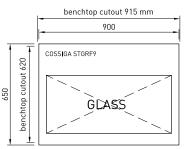
STGRF9

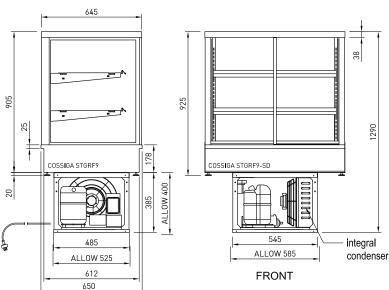


PRODUCT FEATURES

- Heated double glazed glass top, sides and front
- Heated rear sub frame
- Argon filled rear doors
- Sliding rear doors
- Solid front or sliding front doors
- Deck forced refrigeration
- Two adjustable shelves flat or angled
- Ticket strips on shelves and base

Maximum shelf load weight 15kg spread evenly





CABINET DIMENSIONS & SPECIFICATIONS

| | | | | | | | | | | | | EDEALIE LOV | DESCRIPTION | | | | | | DAGINED FOR CHIRDING | | | | |
|---------------------|----------------|---------------|----------------|----------|----------|-------------------|-----------|--------------|---------------|---------------------------|--------------------------------------|-------------|-------------|------------|-----|---|---------------|--------------|----------------------|---------------|----------------|--------|--|
| MODEL | CABINET | | | SHELVING | SHELVING | OPERATING TEMP | SHELF | BASE TRAY | TOTAL FOOD | DISPLAY M ² | INTERNAL VOLUME M ³ | FREQUENCY | REFRIGERANT | POWER | | CONNECTION ELECTRICAL POWER CORD 2200MM | | VOLTAGE | PACKED FOR SHIPPING | | | | |
| | LENGTH [MM] | DEPTH [MM] | HEIGHT [MM] | | | | | | | | | | | KW 230V | | | | | LENGTH [MM] | DEPTH [MM] | HEIGHT [MM] | WEIGHT | |
| STGRF9 STGRF9-SD | 900 | 650 | 925 | 178 | 2 + BASE | 3-5 | 790 X 445 | 840 x 415 | 136 | 0.96 | 0.45 | 50/60 HZ | R290 | 1.06 | 4.6 | 3 PIN PLUG | 3 PIN PLUG | 220- 240V | 1000 | 730 | 1450 | 185 | |





cossiga

STGRF12-SD



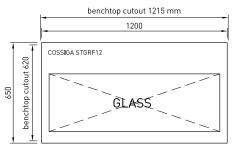
STGRF12

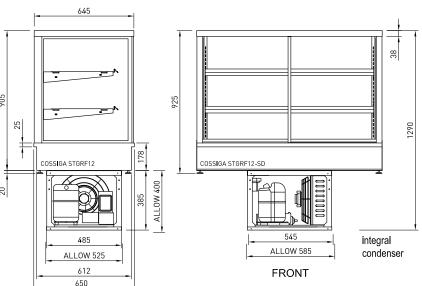


PRODUCT FEATURES

- Heated double glazed glass top, sides and front
- Heated rear sub frame
- Argon filled rear doors
- Sliding rear doors
- Solid front or sliding front doors
- Deck forced refrigeration
- Two adjustable shelves flat or angled
- Ticket strips on shelves and base

Maximum shelf load weight 15kg spread evenly





CABINET DIMENSIONS & SPECIFICATIONS

| MODEL | CABINET | | SHELVING | | SHELVING | OPERATING TEMP | SHELF | BASE TRAY | TOTAL FOOD | DISPLAY M ² | INTERNAL VOLUME M ³ | FREQUENCY | REFRIGERANT POWER | | WER | CONNECTION VOLTAGE ELECTRICAL POWER CORD 2200MM | | F | ACKED FO | R SHIPPIN | SHIPPING | | |
|-----------------------|----------------|---------------|----------------|-----|----------|-------------------|------------|--------------|---------------|---------------------------|--------------------------------------|-----------|-------------------|------------|-----|---|---------------|--------------|----------------|---------------|----------------|--------|--|
| | LENGTH [MM] | DEPTH [MM] | HEIGHT [MM] | | | | | | | | | | | KW 230V | | | | | LENGTH [MM] | DEPTH [MM] | HEIGHT [MM] | WEIGHT | |
| STGRF12 STGRF12-SD | 1200 | 650 | 925 | 212 | 2 + BASE | 3-5 | 1090 X 445 | 1140 x 415 | 175 | 1.32 | 0.60 | 50/60 HZ | R290 | 1.15 | 5.0 | 3 PIN PLUG | 3 PIN PLUG | 220- 240V | 1300 | 730 | 1450 | 219 | |





cossiga

benchtop cutout 1515 mm

STGRF15-SD



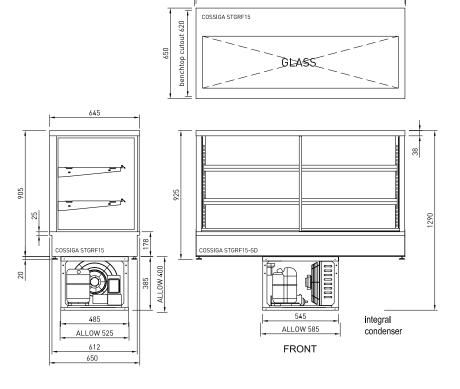
STGRF15



PRODUCT FEATURES

- Heated double glazed glass top, sides and front
- Heated rear sub frame
- Argon filled rear doors
- Sliding rear doors
- Solid front or sliding front doors
- Deck forced refrigeration
- Two adjustable shelves flat or angled
- Ticket strips on shelves and base

Maximum shelf load weight 15kg spread evenly



CABINET DIMENSIONS & SPECIFICATIONS

| MODEL | CABINET | | T SHELVING | | SHELVING | OPERATING TEMP | SHELF | BASE TRAY | TOTAL DISPLAY FOOD M ² | | INTERNAL VOLUME M ³ | FREQUENCY | REFRIGERANT POWER | | WER | CONNECTION ELECTRICAL POWE CORD 2200MM | | VOLTAGE | PACKED FOR SHIPPING | | 3 | |
|-----------------------|----------------|---------------|----------------|--------------|----------|-------------------|------------|--------------|--------------------------------------|------|--------------------------------------|-----------|-------------------|------------|-----|--|---------------|--------------|---------------------|---------------|----------------|--------|
| | LENGTH [MM] | DEPTH [MM] | HEIGHT [MM] | WEIGHT KG | | DEG C | WXD | WXD | 100MM UNITS | | | | | KW 230V | AMP | NZ/AUS 10 AMP | UK 13 AMP | | LENGTH [MM] | DEPTH [MM] | HEIGHT [MM] | WEIGHT |
| STGRF15 STGRF15-SD | 1500 | 650 | 925 | 243 | 2 + BASE | 3-5 | 1390 X 445 | 1440 x 415 | 285 | 1.67 | 0.75 | 50/60 HZ | R290 | 1.24 | 5.4 | 3 PIN PLUG | 3 PIN PLUG | 220- 240V | 1600 | 730 | 1450 | 300 |



